# **BERMAD** Irrigation



100 Series h**Y**flow

Pressure Reducing Standard

# Pressure Reducing Valve

with Solenoid Control

#### IR-I20-55-X

The BERMAD Pressure Reducing Control Valve with Solenoid Control is a hydraulically operated, diaphragm actuated control valve that reduces higher upstream pressure to lower constant downstream pressure regardless of fluctuating demand, and opens fully upon line pressure drop. The BERMAD Model IR-120-55-X either opens or shuts in response to an electric signal.



#### Features and Benefits

- Hydraulic Pressure Control with Solenoid Control
  - Line pressure driven
  - Protects downstream systems
  - Opens fully upon line pressure drop
  - Electrically controlled On/Off
- Engineered Plastic Valve with Industrial Grade Design
  - □ Highly durable, chemical and cavitation resistant
  - No internal bolts and nuts
- hYflow 'Y' Valve Body with "Look Through" Design
  - Ultra-high flow capacity Low pressure loss
- Unitized Flexible Super Travel (FST) Diaphragm and Guided Plug
  - Accurate and stable regulation with smooth closing
  - Requires low opening and actuation pressure
  - Prevents diaphragm erosion and distortion
- Simple In-Line Inspection and Service



#### **Typical Applications**

- Computerized Irrigation Systems
- Pressure Reducing Stations
- Systems Subject to Varying Supply Pressure
- Remote and/or Elevated Plots
- Distribution Centers
- Energy Saving Irrigation Systems

- [1] BERMAD Model IR-120-55-X opens in response to electric signal, and establishes reduced pressure zone protecting laterals and distribution line.
- [2] BERMAD Relief Valve Model IR-13Q
- [3] BERMAD Air Valve Model ARA-A-P-P
- [4] BERMAD Vacuum Breaker Model 1/2"-ARV



# **BERMAD** Irrigation

#### IR-I20-55-X

For full technical details, refer to Engineering Section.

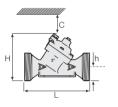
## 100 Series hYflow Pressure Reducing

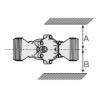
#### Technical Specifications

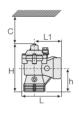
#### Dimensions and Weights

Pattern		Angle	Y (Oblique)			
Size	DN	80-T	50-T	65-T*	80-T	80L-T
	Inch	3-T	2-T	21/2-T*	3-T	3L-T
L (L1)	mm	187 (130)	230	230	298	300
	inch	7.4 (5.1)	9.1	9.1	11.7	11.8
H (Hf)	mm	235 (245)	170 (185)	170 (185)	180 (195)	240
	inch	9.3 (9.6)	6.7 (7.3)	6.7 (7.3)	7.1 (7.7)	9.5
С	mm	53	140	140	140	180
	inch	2.1	6	6	6	8
h	mm	117	40	40	50	60
	inch	4.6	1.6	1.6	2.0	2.4
A; B	mm	320	135	135	190	190
	inch	12.6	6	6	8	8
Weight	Kg	1.6	1.35	1.4	1.6	3.0
	ib.	3.5	3.0	3.1	3.5	6.6

<sup>\* 21/2&</sup>quot;; DN65 Male Thread BSP-F, for PVC glue Unions







#### **Technical Data**

#### Valve Configurations & Size:

Oblique: 2, 21/2, 3, 3L, 4 & 6": DN50, 65, 80, 80L, 100 & 150

Angle: 3"; DN80

#### End Connections:

Threaded: 2, 21/2, 3 & 3"L; DN50, 65, 80 & 80L Flanged: 3, 3L, 4, & 6"; DN80, 80L, 100 & 150

Grooved: 6"; DN150

Pressure Rating: 10 bar; 145 psi

Operating Pressure Range: 0.35-10 bar; 5-145 psi

Setting Range: 1-7 bar; 15-100 psi

Setting ranges vary according to specific pilot spring. Please consult factory.

Body, Cover and Plug: Glass-Filled Nylon Diaphragm: NR, Nylon Fabric Reinforced

Seals: NR)

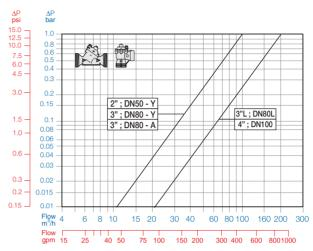
Spring: Stainless Steel Cover Bolts: Stainless Steel Control Accessories: Plastic Tubing and Fittings: Plastic

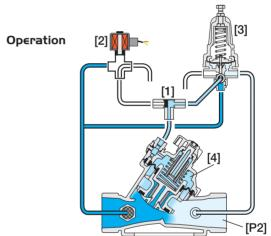
#### Solenoid Voltage Range:

S-390 & S-400: 24 VAC, 24 VDC S-392 & S-402: 9-20 VDC, Latch S-982 & S-985: 12-50 VDC, Latch

For full electric data, refer to Accessories Section.

#### Flow Chart





The Shuttle Valve [1] hydraulically connects the Solenoid [2] or the Pressure Reducing Pilot (PRP) [3] to the Valve Control Chamber [4]. When the solenoid is closed, the PRP commands the Valve to throttle closed should Downstream Pressure [P2] rise above setting and to open fully when [P2] is below seting. In response to an electric signal, the solenoid switches, directing line pressure through the shuttle valve into the control chamber, shutting the Valve. The solenoid also features local manual closing.

### How to Order

Please specify the requested valve in the following sequence: (for more options, refer to Ordering Guide.)

